

# **Daily Derivatives & Market Report**

CONTENTS					
Page No.	Particulars				
2	Market Summary				
3	Nifty Futures – Derivatives Snap				
4	Bank Nifty Futures – Derivatives Snap				
5	Activity in Nifty Options				
6	What do Nifty Technical suggest				
7	Derivative Analysis				
8	Disclaimer				

# Index Trend Analysis

Pivot(Daily)	Close	S2	<b>S</b> 1	Pivot	R1	R2	Daily	Weekly	Monthly
Nifty	10769	10696	10733	10769	10805	10842	Sell	Sell	Buy
Sensex	35490	35203	35347	35482	35625	35760	Sell	Sell	Buy
Nifty Futures	10758	10683	10721	10764	10801	10844	Sell	Sell	Buy
Bank Nifty	26602	26365	26483	26598	26716	26831	Buy	Sell	Buy
CNX IT	13944	13792	13868	13924	14000	14057	Buy	Buy	Sell



#### Market Summary

Domestic Indices	Close	Points	% Chg
SENSEX	35490.0	19.7	0.1
NIFTY	10769.2	6.7	0.1
MIDCAP	15661.3	-51.7	-0.3
SMLCAP	16295.9	-96.6	-0.6
BSEFMC	11146.7	85.1	0.8
AUTO	24185.6	-117.0	-0.5
POWER	1969.4	-16.2	-0.8
REALTY	2114.2	-14.6	-0.7
BSE IT	13822.6	83.4	0.6
BANKEX	29615.7	-1.1	0.0
OILGAS	14173.5	11.0	0.1
METAL	12830.3	-36.7	-0.3

Currency Futures	Close	Pre. Pts	% Chg
27-June-18 EUR-INR	79.71	79.59	0.14
27-June-18 USD-INR	68.24	68.14	0.15
27-June-18 GBP-INR	90.38	90.38	0.00
27-June-18 JPY-INR	62.22	62.15	0.10

Advance/ Decline	Adv	Dec	Un Ch.
NSE	548	1237	84
BSE	850	1786	127

FII/DII Capital Mkt*	Buy	Sell	Net
FII	4820	5359	(538)
DII	2867	2954	238

\*NOTE: - FII AND DII data figure is provisional

#### Market Commentary

Indian equity benchmarks pared their gains to end flat on Tuesday, ahead of the June F&O expiry due on June 28. Markets started the session on a negative note but managed to trade in green terrain for the most part of the trade, supported by finance ministry's statement that it has simplified the process of granting additional borrowing limits to the states, keeping in view the government's policy for cooperative federalism. Some support also came with Employees' Provident Fund Organisation's (EPFO) payroll data that as many as 41.26 lakh new jobs were created in the eight months till April this year, with largest ever addition of 6.85 lakh in April alone. The street also got comfort with MSME secretary A K Panda's statement that the credit guarantee to the micro and small enterprises (MSEs) sector will double to over Rs 40,000 crore this fiscal under the Credit Guarantee Fund Trust for MSE. Adding some optimism, Prime Minister Narendra Modi said that the rising crude prices have not resulted in a spike in inflation and the macroeconomic fundamentals of the country remain strong. Some relief also came with a report noting that a significant percentage of the country's chief financial officers believe that GST had a positive impact on the overall business climate.

On the global front, European markets were trading in green, rebounding after trade concerns caused a sharp sell-off for global markets in the previous session. However, Asian markets ended in red, amid rising fears of a global trade war between the US and other leading economies. The Trump administration's plans regarding investment restrictions have heightened risk aversion.

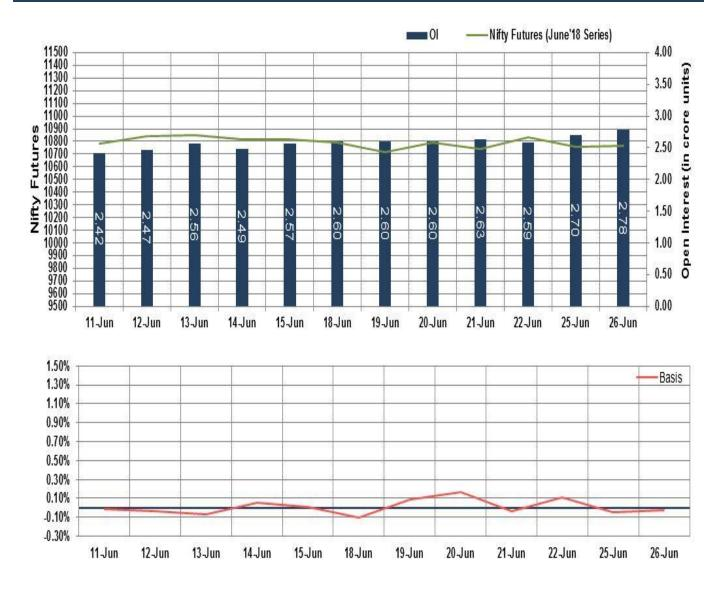
## Market Turnover & FII Derivative Data

Market TO	Current	Previous	Net%
BSE CASH	2794	2208	27
NSE CASH	26080	24461	7
NSE FO	931576	756917	23

FII Derivatives	Buy	Sell	Net
Ind. Futures	6534	6652	(118)
Ind. Options	86645	86453	192
Stk. Futures	29391	29090	301
Stk. Options	6393	6568	(175)

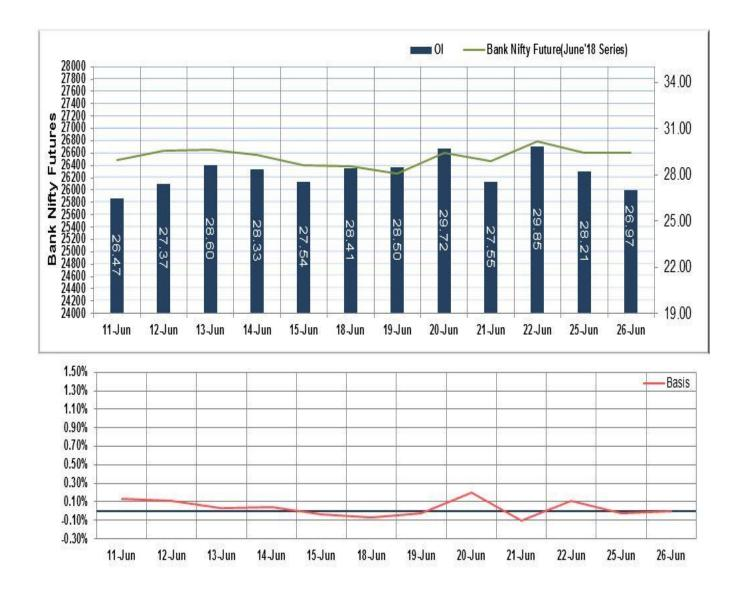


# Nifty Futures



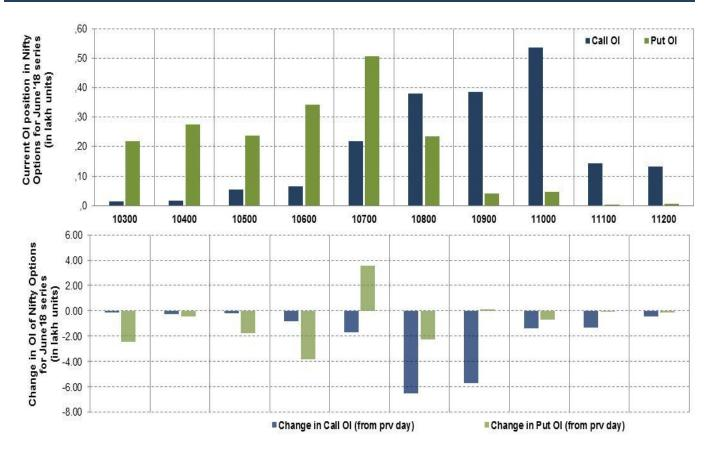


# Bank Nifty Futures





# Nifty Options



Note – Change in OI of Nifty Options refers to change from previous trading day Source-NSE, SIHL Derivatives Research (Institutional Equities)

- → Among Nifty calls 11,000 SP from the June month expiry was the most active call with a reduction of 0.14 million in open interest.
- → Among Nifty puts, 10,700 SP from the June month expiry was the most active put with an addition of 0.36 million open interests.
- → The maximum OI outstanding for Calls was at 11,000 SP (5.35mn) and that for Puts was at 10,700 SP (5.05mn)



## Nifty Technical & Indices Levels



Nifty Cash prices have settled at 10769.15 marginal up by 0.06 from the previous close. On the upper side it has resistance of 10800 and 10850 levels, while lower side it has support of 10700 and 10650 levels. Intraday traders should be cautious and take position accordingly.



Fresh Longs↑Open Interest↑Price							
Script	Prev. OI	Cur. OI	% Chg. Ol	LTP	Price % Chg		
-	-	-	-	-	-		
-	-	-	-	-	-		
-	-	-	-	-	-		
-	-	-	-	-	-		
Short-Covering + Open Interest*	Price						
Script	Prev. OI	Cur. OI	% Chg. Ol	LTP	Price % Chg		
MUTHOOTFIN	1,833,000	1,216,500	-33.63	393.45	3.31		
CENTURYTEX	3,369,850	2,165,900	-35.73	904.20	3.06		
BALRAMCHIN	11410000	7168000	-37.18	66.95	1.83		
BHARATFIN	4884000	3015000	-38.27	1198.45	1.28		
Fresh Shorts ↑ Open Interest ↓ P							
Script	Prev. OI	Cur. OI	% Chg. Ol	LTP	Price % Chg		
CONCOR	1,641,250	2,743,750	67.17	625.55	-49.79		
-	-	-	-	-	-		
-	-	-	-	-	-		
-	-	-	-	-	-		
Long Unwinding + Open Interest	↓ Price	·					
Script	Prev. OI	Cur. OI	% Chg. Ol	LTP	Price % Chg		
DISHTV	53,704,000	35,133,000	-34.58	71.85	-0.28		
AXISBANK	36,740,400	23,049,600	-37.26	514.05	-0.17		
HINDZINC	8,470,400	4,912,000	-42.01	278.50	-3.48		
TECHM	12,014,400	6,838,800	-43.08	688.35	-1.01		



#### Disclaimer:

The Information provided by SMS or in newsletter or in any document has been prepared by Shah Investor's Home Ltd (SIHL). The Information provided by SMS or in newsletter does not constitute an offer or solicitation for the purchase or sale of any financial instrument or as an official confirmation of any transaction. The information contained herein is from publicly available data or other sources believed to be reliable, but we do not represent that it is accurate or complete and it should not be relied on as such. SIHL or any of its affiliates/ group companies shall not be in any way responsible for any loss or damage that may arise to any person from any inadvertent error in the information contained in this report or SMS. This Information provided by SMS, reports or in newsletter is provided for assistance only and is not intended to be and must not alone be taken as the basis for an investment decision. The user assumes the entire risk of any use made of this information. Each recipient of this Information provided by SMS, report or in newsletter should make such investigation as it deems necessary to arrive at an independent evaluation of an investment in the securities of companies referred to in this information provided by SMS, report or in newsletter should make such investigation as it deems necessary to arrive at an independent evaluation of an involved), and should consult his own advisors to determine the merits and risks of such investment. The investment discussed or views expressed may not be suitable for all investors. This information is strictly confidential and is being furnished to you solely for your information.

The information should not be reproduced or redistributed or passed on directly or indirectly in any form to any other person or published, copied, in whole or in part, for any purpose. The information provided by report or SMS is not directed or intended for distribution to, or use by, any person or entity who is a citizen or resident of or located in any locality, state, country or other jurisdiction, where such distribution, publication, availability or use would be contrary to law, regulation or which would subject SIHL and affiliates/ group companies to any registration or licensing requirements within such jurisdiction. The distribution provided by SMS or in newsletter in certain jurisdictions may be restricted by law, and persons in whose possession this Information provided by SMS, report or in newsletter is as of the date of the issue date of report or the date on which SMS provided and there can be no assurance that future results or events will be consistent with this information. This information is subject to change without any prior notice. SIHL reserves the right to make modifications and alterations to this statement as may be required from time to time. However, SIHL is under no obligation to update or keep the information current.

Nevertheless, SIHL is committed to providing independent and transparent recommendation to its client and would be happy to provide any information in response to specific client queries. Neither SIHL nor any of its affiliates, group companies, directors, employees, agents or representatives shall be liable for any damages whether direct, indirect, special or consequential including lost revenue or lost profits that may arise from or in connection with the use of the information. Past performance is not necessarily a guide to future performance. The disclosures of interest statements incorporated in the Information provided by SMS, report or in newsletter are provided solely to enhance the transparency and should not be treated as endorsement of the views expressed in the report. The analyst for this report certifies that all of the views expressed in this report accurately reflect his or her personal views about the subject company or companies and its or their securities, and no part of his or her compensation was, is or will be, directly or indirectly related to specific recommendations or views expressed in this report.

#### About Us:

Shah Investor's Home Ltd (SIHL) is an ISO 9001:2008 Certified financial Services Company established in 1994 at Ahmadabad, Gujarat. Customer satisfaction is guaranteed through our diversified product portfolio, professional management and customer first attitude. SIHL was the first broking house in Gujarat with membership in National Securities Depository Ltd (NSDL) and was the first broking name providing services in NSE F&O in Ahmedabad. Today, SIHL ranks among the top most players in Gujarat in retail stock broking area with 45 branches, 350 franchisee across India and providing service to more than 1,25,000 clients.